







Index

	Dean Judy Karshmer	3
Stat	e of the College	4
	Enrollment Trends by Program (Fall Enrollment)	5
l	Fall 2023 Enrollment Ethnicity	6
l	Degrees Awarded	.7
l	Enrollment: Looking Ahead	8
l	Faculty	9
l	Recognitions	0
l	Research	2
	Philanthropy-Foundation1	2
	Workforce Grants	3
l	Mindfulness	4
1	Age-Friendly University	4
Edse	on College 2026 Goal Progress1	5
	Academic Goals	6
	Alumni Success Goals	17
	DEIB Initiatives	17
	Information Technology1	17
	Strategic Marketing & Communications1	8
	Strategic Partnerships & Innovation1	9
	Edson College Learning Enterprise1	9
;	Strategic Global Learning Initiatives1	9
	Events	0
;	Social Media Data 2023	2
l	Edson College in the News 2023	3
1	Alumni	24
A GI	impse at our Future	6

Dean Judy Karshmer



Dear friends and colleagues:

2023 has been an exciting year for the Edson College of Nursing and Health Innovation. As you will read in the following pages, we have launched new programs and initiatives and seen a number of faculty recognized for their exemplary contributions to the fields of nursing and health care. We've also expanded to the West Valley campus and Polytechnic campus – all in an effort to ensure we are serving students in the locations that best fit their individual needs. In addition, we saw a formal launch of DEIB initiatives, applied for and received substantial grant and research funding, and expanded our reach into the California market. 2023 also ushered in the exciting news of the advancement of ASU Health, a university-wide initiative in which Edson College will play a pivotal role. You can learn more about this on (PAGE 28).

Looking ahead, 2024 looks to be even more eventful. We will introduce a mobile SIM lab, partner on a mother-and-child health mobile unit with the March of Dimes, and we're preparing to launch ASU health clinics to serve the needs of our communities. We will also host the international CyberPsychology, CyberTherapy, and Social Networking (CYPSY) conference in September, as well as throw a Gala Dinner at the beautiful Desert Botanical Gardens in Phoenix. We're also proud to be involved in Healthy Tomorrow AZ, a program of the Arizona Board of Regents designed to address critical healthcare needs in Arizona. This innovative program aims to cultivate a robust healthcare workforce by fostering collaboration between universities, healthcare providers and community organizations.

I would like to take this opportunity to express my sincere thanks and gratitude to our staff, faculty, students, partners, alumni and advisory councils for all you do to help advance the mission and support the values of the Edson College of Nursing and Health Innovation. Here's to an exciting 2024!

Enrollment Trends by Program (Fall Enrollment)

	Fall 2017	Fall 2018	Fall 2019	Fall 2020	Fall 2021	Fall 2022	Fall 2023
Undergraduate	Fall 2017		Fail 2019	Fall 2020			Fail 2023
	004	001	000	1000	1055	1100	444 4
Community Health	894	991	962	1030	1055	1132	1114
Health Care Compliance and Regulations	26	36	99	217	260	221	185
Health Care Coordination	130	207	278	271	232	226	175
Health Entrepreneurship and Innovation	77	184	252	230	214	207	227
Integrative Health	298	323	347	405	374	331	275
Nursing BSN – Direct Admit	374	432	513	585	775	660	556
Nursing BSN – Prelicensure	412	413	439	506	630	624	807
Nursing BSN – RN-BSN and CEP	961	1179	1348	1440	1425	1185	1098
Graduate							
Aging				1	23	32	32
Clinical Research Management	92	99	118	136	148	125	123
Health Care Simulation					2	2	
Master of Healthcare Innovation (MHI)	84	61	69	92	103	87	103
MSNursing	24	29	21	33	67	97	180
MS Nursing – MEPN			30	75	98	91	65
Regulatory Science	0	3	16	45	102	115	119
Certificates	9	5	3	4	5	4	12
Doctoral							
Doctor of Nursing Practice (DNP)	223	227	255	234	229	221	210
NP Cert	10	3	7	11	8	8	7
PHD	39	38	40	36	36	40	34
	30	30	10	30	30	10	51
Non-degree	6	7	7	11	8	8	7
Total							

	Fall 2017	Fall 2018	Fall 2019	Fall 2020	Fall 2021	Fall 2022	Fall 2023
Undergraduate							
Community Health	894	991	962	1030	1055	1132	1114
Health Care Compliance and Regulations	26	36	99	217	260	221	185
Health Care Coordination	130	207	278	271	232	226	175
Health Entrepreneurship and Innovation	77	184	252	230	214	207	227
Integrative Health	298	323	347	405	374	331	275
Nursing BSN – Direct Admit	374	432	513	585	775	660	556
Nursing BSN – Prelicensure	412	413	439	506	630	624	807
Nursing BSN – RN-BSN and CEP	961	1179	1348	1440	1425	1185	1098
Graduate							
Aging				1	23	32	32
Clinical Research Management	92	99	118	136	148	125	123
Health Care Simulation					2	2	
Master of Healthcare Innovation (MHI)	84	61	69	92	103	87	103
MSNursing	24	29	21	33	67	97	180
MS Nursing – MEPN			30	75	98	91	65
Regulatory Science	0	3	16	45	102	115	119
Certificates	9	5	3	4	5	4	12
Doctoral							
Doctor of Nursing Practice (DNP)	223	227	255	234	229	221	210
NPCert	10	3	7	11	8	8	7
PHD	39	38	40	36	36	40	34
Non-degree	6	7	7	11	8	8	7
Total	3659	4237	4805	5370	5791	5418	5340

MS Nursing and MS Nursing (Nursing Education) experienced significant growth in fall 2023 and spring 2024 due to grant funding opportunities.

State of the College



 \prod

Fall 2023 Enrollment Ethnicity

Minority/Non-Minority 2,738 51.3% 2,602 48.7%

Underrepresented Minority/Other

2,201	3,139
41.2%	58.8%

		Fall 2017	Fall 2018	Fall 2019	Fall 2020	Fall 2021	Fall 2022	Fall 2023
Minority	American Indian/Alaska Native	1.9%	1.9%	1.7%	1.4%	1.7%	1.8%	1.8%
	Asian	7.8%	7.5%	7.9%	8.4%	8.5%	8.3%	8.4%
	Black/African American	5.7%	5.3%	5.9%	6.5%	6.6%	6.7%	6.4%
	Hispanic Latino	25.3%	26.0%	26.3%	26.2%	26.7%	27.8%	30.3%
	Native Hawaiian/Pacific Islander	0.3%	0.3%	0.3%	0.4%	0.4%	0.3%	0.2%
	Two or More Races	3.3%	4.0%	4.0%	4.1%	4.3%	4.6%	4.2%
	Total	44.4%	44.9%	46.1%	46.9%	48.2%	49.4%	51.3%
Non-Minority	White	54.5%	54.2%	51.8%	49.9%	47.9%	46.3%	44.5%
	International	0.7%	0.7%	0.8%	1.2%	1.6%	1.6%	1.0%
	Unspecified	0.4%	0.3%	1.2%	2.0%	2.3%	2.6%	3.2%
	Total	55.6%	55.1%	53.9%	53.1%	51.8%	50.6%	48.7%
	Total	100%	100%	100%	100%	100%	100%	100%

Degrees Awarded

	2018-2019	2019-2020	2020-2021	2021-2022	2022-2023
Undergraduate					
Community Health	50	89	76	75	100
Health Care Compliance and Regulations	7	11	21	48	39
Health Care Coordination	16	32	58	60	44
Health Entrepreneurship and Innovation	34	79	77	62	45
Integrative Health	38	48	46	54	52
Nursing BSN – Prelicensure	233	296	264	406	371
Nursing BSN – RN-BSN and CEP	260	416	490	628	465
Graduate					
Aging					19
Clinical Research Management	43	45	58	67	64
Health Care Simulation				0.1	2
Master of Healthcare Innovation (MHI)	34	30	40	45	45
MS Nursing	16	9	6	16	26
MS Nursing – MEPN			29	37	86
Regulatory Science	0	3	11	30	43
Certificates	2	4	3	2	4
Doctoral	_			_	
Doctor of Nursing Practice (DNP)	50	75	77	68	62
NP Cert	3	4	18	7	8
PHD	4	8	2	2	6
		0	E	E	
Total	790	1149	1276	1607	1481

Graduate	

	2018-2019	2019-2020	2020-2021	2021-2022	2022-2023
Undergraduate					
Community Health	50	89	76	75	100
Health Care Compliance and Regulations	7	11	21	48	39
Health Care Coordination	16	32	58	60	44
Health Entrepreneurship and Innovation	34	79	77	62	45
Integrative Health	38	48	46	54	52
Nursing BSN – Prelicensure	233	296	264	406	371
Nursing BSN-RN-BSN and CEP	260	416	490	628	465
Graduate					
Aging					19
Clinical Research Management	43	45	58	67	64
Health Care Simulation					2
Master of Healthcare Innovation (MHI)	34	30	40	45	45
MSNursing	16	9	6	16	26
MS Nursing – MEPN			29	37	86
Regulatory Science	0	3	11	30	43
Certificates	2	4	3	2	4
Doctoral					
Doctor of Nursing Practice (DNP)	50	75	77	68	62
NPCert	3	4	18	7	8
PHD	4	8	2	2	6
Total	790	1149	1276	1607	1481





8

Enrollment: Looking Ahead

Spring 2024 Enrollment Comparison								
2023	2024	%						
25	23	-8.0%						
138	138	0.0%						
144	128	-11.1%						
3,437	3,503	1.9%						
3,744	3,792	1.3%						
104	133	27.9%						
6	16	166.7%						
640	775	21.1%						
750	924	23.2%						
4,494	4,716	4.9%						
	2023 25 138 144 3,437 3,744 104 6 640 750	2023 2024 25 23 138 138 144 128 3,437 3,503 3,744 3,792 104 133 6 16 640 775 750 924						

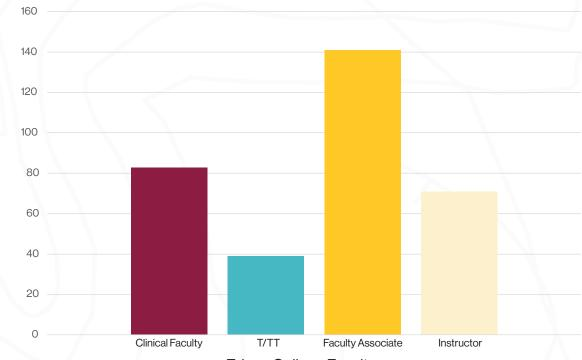
Fall to Spring Retention Rates for Full-Time First-Year Students 12/11/23

Entry Term					
Fall 2018	Fall 2019	Fall 2020	Fall 2021	Fall 2022	Fall 2023
91.7%	92.3%	87.7%	94.3%	95.6%	95.8%

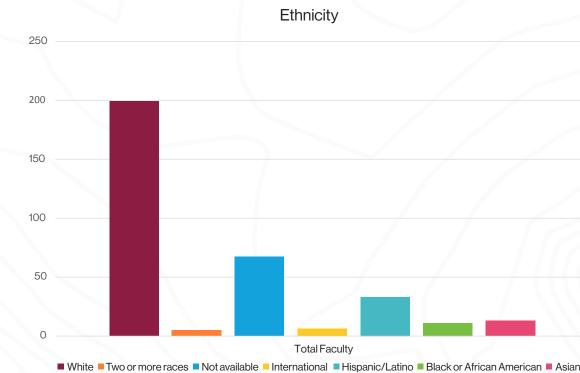
Fall 2024 – Undergraduate Immersion

Admitted	Deposits*
2,005	80
One Year: 1,435	One Year: 51
▲ 39.7% (1338)	▲ 56.9%(29)

MS Nursing and MS Nursing (Nursing Education) experienced significant growth in fall 2023 and spring 2024 due to grant funding opportunities.



Edson College Faculty



Faculty

Clinical Faculty: 83

T/TT:39

Faculty Associate: 141

Instructor: 71

White: 199

Two or More Races: 5

Not Available: 67

International: 6

Hispanic/Latino: 33

Black/African American: 11

Asian: 13

Recognitions

Awards

Professor Natalie Heywood

President's Special Recognition award from the National RN-Baccalaureate Faculty Forum (NRFF)

Center for Advancing Interprofessional Practice, Education and Research (CAIPER)

National Academies of Practice Creativity in Practice and Education Award

Director Angela Lober and team

IBCLC Care Award from the International Lactation Consultant Association

Executive Director Nika Gueci One of the Top 50 Women Leaders in Arizona

Clinical Assistant Professor Erin Tharalson 2023 American Association of Colleges of Nursing Novice Faculty Teaching Award -Didactic

Assistant Professor Fiorella Carlos Chavez National Latinx Psychological Association's Distinguished Professional Early Career Award

Assistant Professor Angel Algarin

National Hispanic Science Network's National Award of Excellence in Research by a New Investigator

PhD student Lakshmi Nair and her team at the Arizona Indian Nurses Association DAISY Team Award for Advancing Health Equity

Clinical Professor Cheryl Schmidt

Outstanding Community Service Award by The Ohio State University College of Nursing Alumni Association

Associate Professor Alyssa Robillard

Public Health Education and Health Promotion Materials Contest award

Clinical Professor Debra Hagler, Professors Kim Day, Brenda Morris, and Rita Wermers "Lewis's Medical-Surgical Nursing: Assessment and Management of Clinical Problems" named 2023 book of the year by The American

Dean Judith Karshmer

Journal of Nursing

Az Business magazine's Who's Who in Healthcare list for 2024

Clinical Associate Professor Barbara Marusiak

2023 Michael A. Cusanovich Bioscience Educator of the Year

Clinical Professor Janet E. O'Brien, Clinical Assistant Professor Erin M. Tharalson Mary Killeen Program for Educational Excellence Award

Lindsay Hoang ASU Council of Academic Advisors, **Outstanding Advisor**

Jocelyn Refermat ASU Council of Academic Advisors, **Outstanding New Advisor**

Kelly Cue Davis NIH Merit award Men's Sexual Risk Behaviors: Alcohol, Sexual Aggression, and Emotional Factors

Fellowships

Professor Ross Andel American Association for the Advancement of Science (AAAS) Fellow

Professor Kelly Davis

2023-2024 Fulbright U.S. Scholar for the United Kingdom

Presidential Postdoctoral Fellow Tayo Owolabi 2023 Compass Scholar

Assistant Professor Rodney Joseph

Fellowship in the Society of Behavioral Medicine

Appointments

Associate Dean Kathy Kenny

National Organization of Nurse Practitioner Faculties DNP Project/Scholarly Work Taskforce Co-Chair

Clinical Faculty Erin Tharalson

National Organization of Nurse Practitioner Faculties DNP Messaging Committee

Assistant Professor Aaron Guest

Speaker of the Governing Council of the American Public Health Association Treasurer on the Board of Governors for the Accreditation for Gerontology **Education Council**

DNP Program Director Diane Nunez and Associate Director Danielle Sebbens

National Organization of Nurse Practitioner Faculties, Annual Conference Planning Committee



Research

FY24 progress through October 2023

Metric	YTD	Target
Proposal \$	\$45,512,645	\$144,022,469
Proposal count	60	117
Awards	\$24,678,002	\$26,520,582
Expenditures	\$6,380,073	\$9,890,645

Philanthropy - Foundation

FY24 Fundraising goal for Edson College \$1.4 million

Launching a new ASU Campaign

Pillars



Workforce Grants

AZDHS

Notable funding sources

ASM

SAMHSA

\$5,598,124 through 6/30/24 = 104 accelerated nursing graduates 80% for scholarships

\$9,100,300 = Nursing Investment Program.

- Increase the number of new nurses throughout the state.
- Increase the number of nursing faculty prepared to teach.

DOL grant stats

- 45 students admitted in Fall 23.
- Added the RN-MS (NED) pathway.
- Serving AZ residents with a focus on rural and underserved students

ANEW grant stats


- 18 DNP students funded AY 2023-2024.
- 3 Partners: Mountain Park Health Center, Denova Integrated Health,
- North Country Health Care.
- Funding for up to 88 DNP students over 4 years to meet workforce needs in rural areas and among underserved populations.

Access our presidential report









Mindfulness

- Reached 1,690 students, faculty, staff and community members through 102 events, consultations and presentations from 1/1/2023-12/31/23.
- National presentations at conferences: Mindful Leader Summit in DC and American College Health Association in Boston.
- 12 features in local and national news outlets and journals
- Developing academic course series, the first of which will launch in Spring B.

Age-Friendly University

Arizona State University, through the Edson College of Nursing and Health Innovation, has taken over the role of host institution of the Age Friendly University Global Network. ASU, Dublin City University and the University of Strathclyde founded the initiative in 2012. The initiative highlights the unique role higher education can play in responding to the opportunities associated with an aging demographic across societies around the world.



Age-Friendly University Global Network

Edson College

2026 Goal Progress











Academic Goals

In 2023, undergraduate and graduate curriculum committees utilized a new curriculum review template that includes mapping to 6 Edson College Values. All syllabi are reviewed on a 3-year cycle with mapping to the Edson College to be 75% complete in 2024.

Edson College Values:

- 1. Discovery
- 2. Diversity, Equity & Inclusion
- Excellence & Inspiration З.
- Entrepreneurship & Innovation 4.
- Interprofessionalism 5.
- 6. Personal Well-Being
- Accreditation of academic programs
- 2024 CCNE 10-year accreditation visit 9/2023. All standards met.
- 2023 CRM 5-year program accreditation submitted preliminary report positive for additional 5-year accreditation.
- 2023 HCCR program received re-accreditation.
- 2025 Grace Center re-accreditation.
- Exploring BS Community Health accreditation.
- Goal for all faculty (includes full time, instructors and FA) to have minimum of graduate degree by 2026.
- Financial support for full-time, benefits-eligible Edson College Faculty and Staff to complete an Edson College graduate degree through program fee support.
- · 2023 = \$108,672.



Alumni Success Goals

- In 2023, worked with foundation to track alumni and increased survey participation by 15%.
- Numerous events and event support.
- Induction of new board.
- Built the internal platform to support newly minted mentorship program.
- In 2024, will support an alumni speaker series and career development workshops.

- Ongoing work with the DEIB (Diversity, Equity, Inclusion and Belonging) Council to identify ways to engage the larger College community.
- The Council will host its first **IMPACT** Summit to collectively and systematically rediscover our potential for inclusion & belonging.
- Engage in the **BELONG** Dialogues to build knowledge and strengthen our capacities to foster welcoming and affirming academic spaces for all.
- Focus on infusing inclusive pedagogies throughout the curriculum to create learning spaces that are identity-affirming and empowering.

Information Technology



- conference rooms.
- completion.
- of upgrade.

DEIB Initiatives



Launched efforts to complete AV upgrades to Mercado classrooms and

Began Service Now training to develop catalogue tasks – currently at 10%

Further refining inventory – now at **10%** completion. In 2024, will focus on updating rooms, refreshing items in need

Strategic Marketing & Communications

- Completed more than 600 projects.
- Updated or created marketing collateral for all programs and websites.
- Began implementing comprehensive playbooks.
- Launched a well-performing Edson College brand awareness campaign.
- Hosted a Marcom Expo.
- Launched plans for a signature event to be held in September 2024 in conjunction with an international conference.



Strategic Partnerships & Innovation

- Ongoing partnership development in all health care settings for all levels of students.
- Learning enterprise work focused on up-skilling, re-skilling and certifications for workforce advancements.
- Creating unique learning and practice partnerships with organizations in the delivery of health care.
- Focus on building organizational and corporate relationships for practice and learning solutions.

Edson College Learning Enterprise

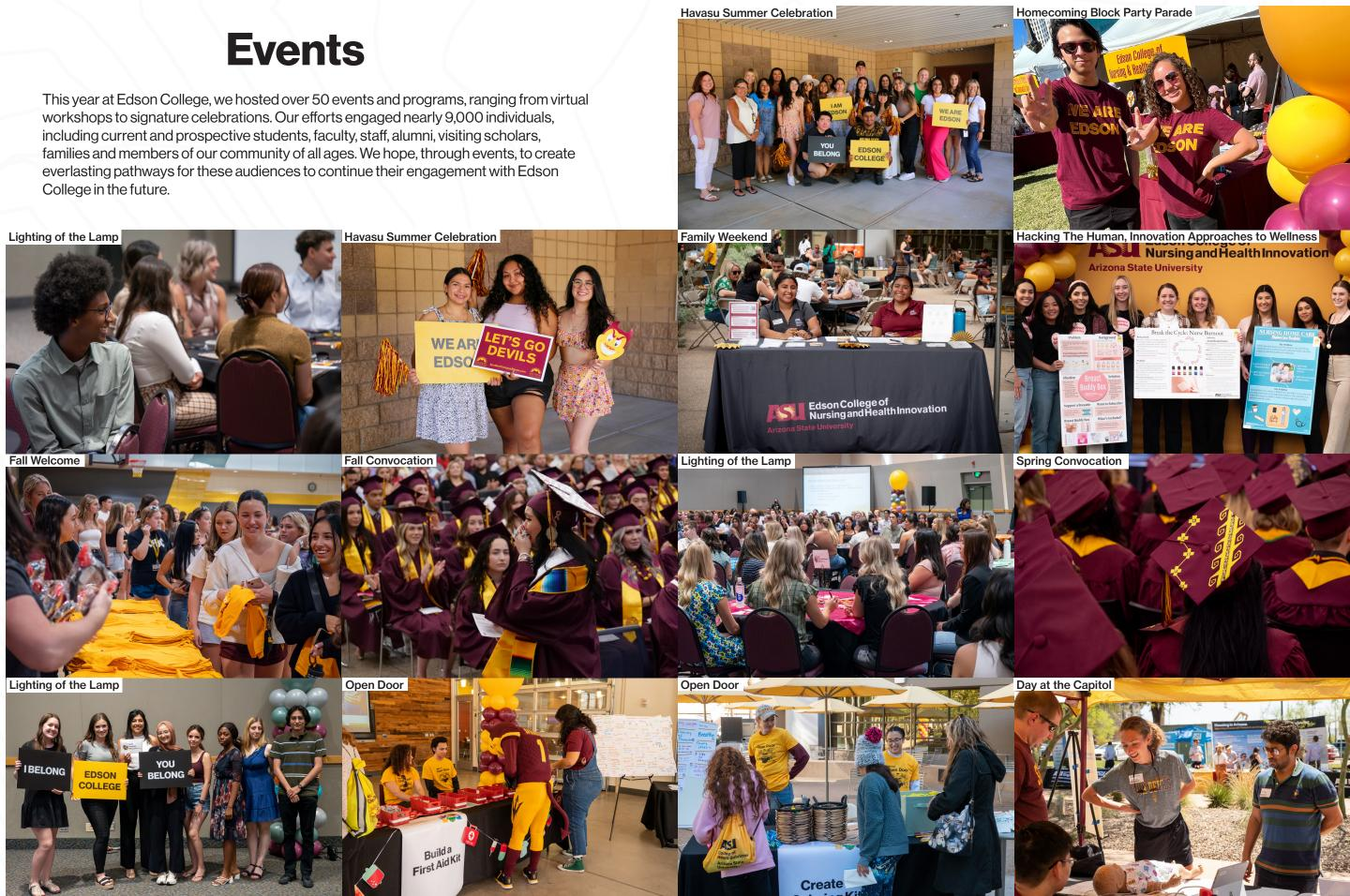
- 2 ULCs, 16 workforce certification programs.
- Goal is to increase ULCs 1-2 additional courses for conversion & add at least 3 more professional development classes through Career Catalyst.
- 3rd ULC course launches in January 2024.
- Submitted a grant funding proposal.
- Increase in learner satisfaction levels.
- Generated new revenue in excess of \$166.000.

Strategic Global Learning Initiatives

- 60% increase in for-credit and non-credit opportunities available to International markets.
- 60% increase in revenue from international courses and programs.
- Next year's goals include a 75% increase in these categories.







Social Media Data 2023

Audience

Total Social Media Audience: 18K up from 17K in 2022

Followers

Facebook 6.8K X 2K LinkedIn 4.5K Instagram 4.6K

We've seen steady growth across platforms but LinkedIn is guickly becoming one of our most popular platforms among industry, alumni and employees.



Posts across platforms: 1.4K posts - up from **1.2K** in 2022

Post Impressions across platforms: 1.5M impressions - up from 886K in 2022

Post reach across platforms: 941K - up from 549K in 2022

Average post engagement across networks 5.46% - down from 6.01% in 2022

We got back into social media advertising in 2023 and it shows. Reach and impressions were both up across networks. Average post engagement dipped slightly but that's expected with so many more eyes on our content.

Top Posts

LinkedIn Photo

Post with most reactions

X Image

😏 Post with most retweets



about brain science research among Black mer


7 Retweets

Facebook Carousel



oss five ceremonies 🔈 Congratulations to he Class of 2023! The future of health care is in your skillfu

65 Reactions



All of our organic top posts were celebratory in nature or event-focused.

Washington Post

Top Publishers

- Bloomberg
- The Telegraph
- Axios
- **AZCentral**
- Mother Jones
- The Conversation
- 12 News .
- ABC 15

This is just a sampling of the top outlets that covered Edson College in 2023. In addition to human interest stories, we also saw a lot of our research faculty getting coverage for their expertise.

Ad Equivalency = \$2.6M

This is based on industry-standard calculations provided by Cision.

This is what it would have cost us to pay for all of the coverage the college earned in 2023.

Aggregate Readership = 1.4B

This is the total publication readership across all the outlets Edson College was mentioned in.

Total Owned Media Mentions = 68

These are stories that appear in ASU-owned outlets, such as ASU News, ASU Foundation, ASU Alumni, etc. Stories posted only on Edson College's website do not count toward this total.

Instagram Carousel

merican Association of Colleges of Nursing \(AACN\) Nov

135 Reactions



reative grad caps spotted at this year's cere of these is yours, let us know in the comments 🗣 #ASUGra



Edson College in the News 2023

Total Earned Media Mentions = 738





Alumni

With our legacy of care established from our original alumni class of 6 graduates, to the more than 19,500 Edson College graduates who have and continue to shape our community, state, country and world; the pride and honor we have in our alumni population is immeasurable.

Edson College Alumni Board:

The 2023-24 Edson College Alumni Board consists of 16 alumni from various backgrounds, experiences and career paths. The alumni board meets 4 times a year with a new class of board members starting their 2-year term in the summer.

2023 Edson College Alumni Outreach and Events:

Communication:

- 3 customized newsletters by program area.
- **Targeted Alumni Emails.** •
- Social Media Outreach via LinkedIn, Instagram and YouTube.
- Alumni Spotlight news stories.
- Comprehensive Alumni Website Presence.

Programs:

- New Alumni Mentor Program Communication: Launched Spring 2023
 - 5 Student and Alumni matches in Spring 2023
 - 20 Student & Alumni matched in Fall 2023
 - 50 mentor applications for the 2023-24 year ٠
- Young Alumni Outreach:
 - New Targeted outreach at Fall Welcome with interactive activities 20 Student & Alumni matched in Fall 2023
 - TA Orientation to build brand awareness of Alumni Affinity
 - **Class Banner** •
 - Posters and Popsicles Young Alumni Event
 - Next Steps Marketing Outreach to graduating students



Events:

- **Edson College Alumni Socials**
- Alumni Bike Ride and Social with the Dean
- Dean's Alumni Town Hall
- Alumni Board's Holiday Dinner with the Dean
- **Golden Reunion**
- Edson College Homecoming Block Party with Alumni Activities
- Edson College Pat Tilman's Team
- Alumni Board Meetings: quarterly
- Young Alumni Popsicles and Posters Event
- Alumni Tours of Edson College including Grace Center for Innovation in Nursing Education
- Edson College Alumni Panels (Spring and Fall)









Health **Arizona State** University

Arizona is in a unique position when it comes to the health needs of our population. We are home to a large number of retirees, and we also have nursing professionals who are quickly aging out of the workforce. In fact, it's estimated the state needs approximately 14,000 new nurses to meet the needs of our community.

Enter ASU Health, a "learning health ecosystem" created by the university to accelerate and focus healthrelated efforts on the state's urgent health care needs, now and into the future. This will include launching the School of Medicine and Advanced Medical Engineering, the School of Public Health Technology and the Health Observatory at ASU.

Of course, Edson College of Nursing and Health Innovation will be central to the efforts of ASU Health. We are rapidly working to increase the number of bachelor's, master's and doctoral-prepared nursing and healthcare professionals whom will serve as our state's primary care workforce. We will be developing nurse practitioner-led clinics, provide health care access to rural and underserved populations, and recruit more nurse scientists and researchers to serve in faculty roles.

It is anticipated ASU Health will receive preliminary accreditation in 2025 and begin enrollment in 2026. In the interim, Edson College will continue to advance our efforts to educate health professionals to meet the evolving health care needs of our state.

A Glimpse at

our Future





For more information visit:



nursingandhealth.asu.edu

nursingandhealth@asu.edu Health North Building, 3rd Floor 550 N 3rd Street, Phoenix, AZ 85004 (602) 496-2644



28